

North Ayrshire Performance Report 1st April 2023 - 30th June 2023



Working together for a safer Scotland



#### **Table of Contents**

Local Fire and Rescue Service Plan Priorities	3
North Ayrshire Activity Summary	4
Domestic Safety - Accidental Dwelling Fires	5
Domestic Safety - Accidental Dwelling Fire Casualties	6
Unintentional Injury and Harm	7
Deliberate Fire Setting	8
Non-Domestic Fire Safety	9
Unwanted Fire Alarm Signals	10
Prevention & Protection	11
Retained Duty System	11
Glossary of Terms	12

## Local Fire and Rescue Service Plan Priorities

The Local Fire and Rescue Service Plan has been developed to set out the priorities and objectives within North Ayrshire and allows our local authority partners to scrutinise the performance outcomes of these priorities. We will continue to work closely with our partners in North Ayrshire to ensure we are all **"Working Together for a Safer Scotland**" through targeting risks to our communities at a local level.

The plan has been developed to complement key partnership activity embedded across North Ayrshire's Community Planning Partnership. Through effective and co-ordintated partnership working we will seek to deliver continuous improvement in our performance and effective service delivery in our area of operations.

The Local Fire and Rescue Plan for North Ayrshire identified six areas for demand reduction and is subject to regular monitoring and reporting through the Police & Fire and Rescue Committee. A summary of the priorities and current activity is detailed below with further detail and analysis contained within this performance report.

	Accidental Dwelling Fires	Accidental Dwelling Fire Casualties	Unintentional Injury and Harm	Deliberate Fire Setting	Non-Domestic Fire Safety	Unwanted Fire Alarm Signals
Ardrossan	1	0	2	14	1	6
Arran	0	0	0	0	0	10
Garnock Valley	2	0	2	17	0	28
Irvine East	3	0	2	8	0	0
Irvine South	2	0	4	19	1	41
Irvine West	6	0	1	45	0	38
Kilwinning	4	0	0	16	1	19
North Coast	3	0	10	8	3	10
Saltcoats and Stevenston	7	0	2	49	1	28
Total Incidents	28	0	23	176	7	180
Year on Year Change 3 Year Average Change 5 Year Average Change	<u> </u>	<ul> <li>-100%</li> <li>0%</li> <li>-63%</li> </ul>	<ul> <li>44%</li> <li>8%</li> <li>-20%</li> </ul>	<ul> <li>1%</li> <li>16%</li> <li>-6%</li> </ul>	<ul> <li>-22%</li> <li>4%</li> <li>-11%</li> </ul>	<ul> <li>12%</li> <li>15%</li> <li>4%</li> </ul>

#### About the statistics within this report

The activity totals and other statistics quoted within this report are published in the interests of transparency and openness. They are provisional in nature and subject to change as a result of ongoing quality assurance and review. Because all statistics quoted are provisional there may be a difference in the period totals quoted in our reports after local publication which result from revisions or additions to the data in our systems. The Scottish Government publishes official statistics each year which allow for comparisons to be made over longer periods of time.




Activity levels have reduced by more than 5%

Activity levels have reduced by up to 5%



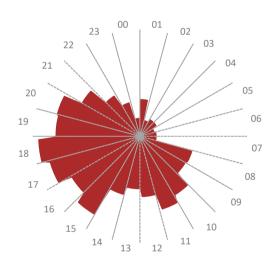
Activity levels have increased overall

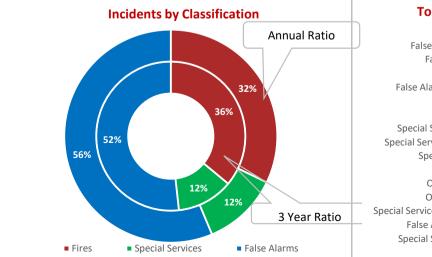
## North Ayrshire Delivery Activity Summary



Hour (am)	Total	Hour (pm)	Total
Midnight	12	Mid-day	39
1am	24	1pm	34
2am	11	2pm	39
3am	13	3pm	58
4am	13	4pm	51
5am	10	5pm	60
6am	11	6pm	65
7am	11	7pm	54
8am	35	8pm	55
9am	34	9pm	43
10am	44	10pm	31
11am	49	11pm	23

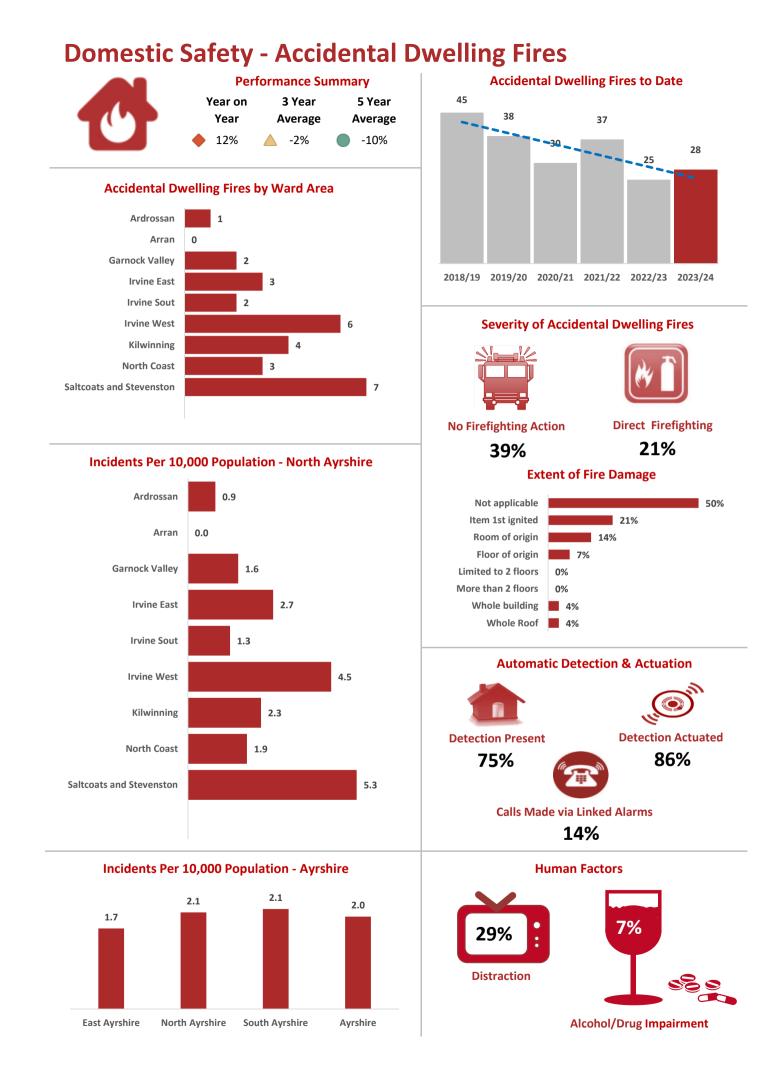
#### Activity by Time of Day

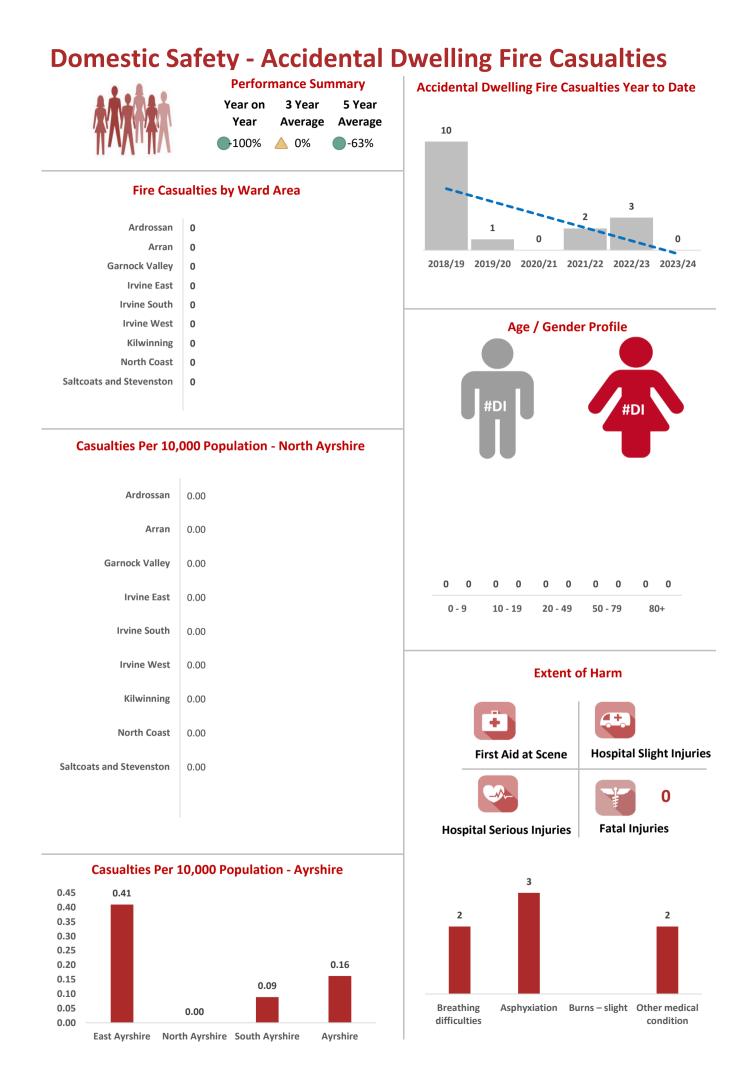




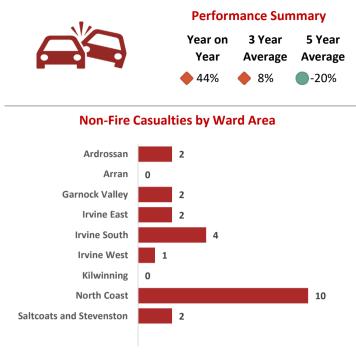
#### Top 15 Incident Types by % of Total Incidents



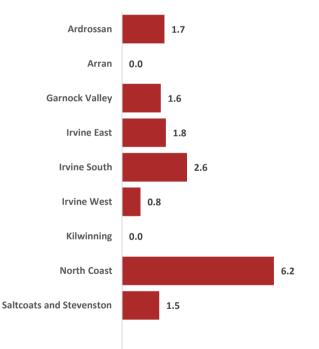




## **Unintentional Injury or Harm**



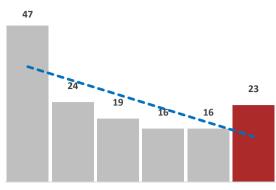
#### **Casualties Per 10,000 Population - North Ayrshire**



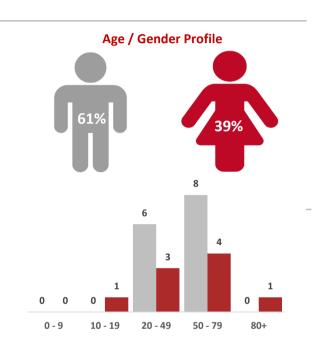
Non-Casualties Per 10,000 Population - Ayrshire



#### **Special Service Casualties Year to Date**



2018/19 2019/20 2020/21 2021/22 2022/23 2023/24



#### **Extent of Harm**

<b>3</b>	
First Aid at Scene	н



Hospital Serious Injuries

rious Injuries Fatal Injuries

8

Road Traffic Collision 35% Assisting Other Agencies 39%



3

All Other Incidents 17%

Scottish Fire and Rescue Service | North Ayrshire Performance Report

7

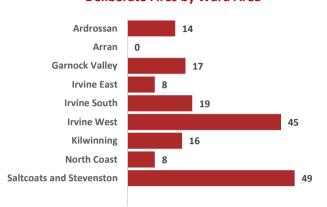
### Deliberate Fire Setting Performance Summary Year on 3 Year 5 Year Year Average Average

Deliberate Fires by Ward Area

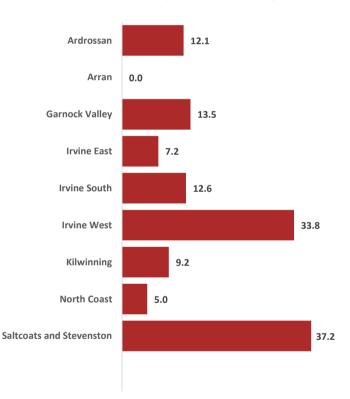
1%

2%

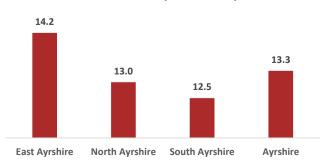
6%



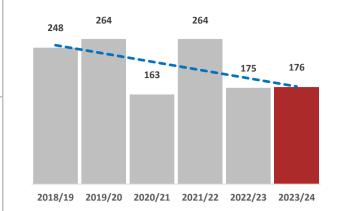
Incidents Per 10,000 Population - North Ayrshire



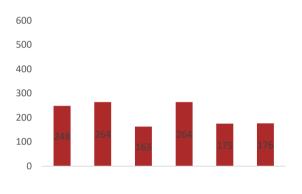
**Incidents Per 10,000 Population - Ayrshire** 



**Deliberate Fires Year to Date** 

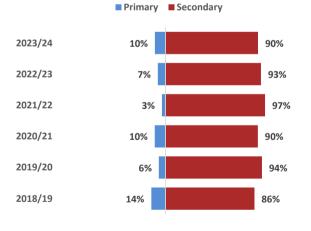


#### **Deliberate Fires Compared to Operational Activity**

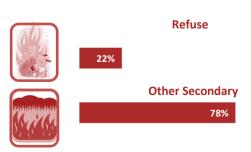


All Deliberate Fires

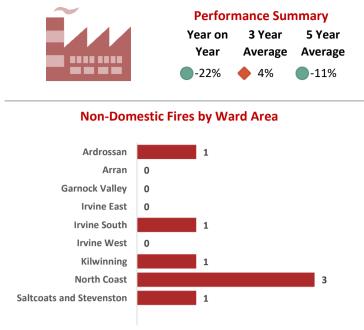
**Deliberate Fires by Classification** 



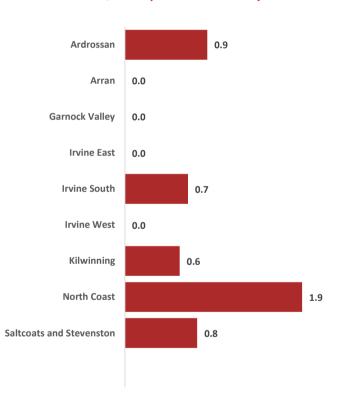
Secondary Fire Ratio by Activity Type



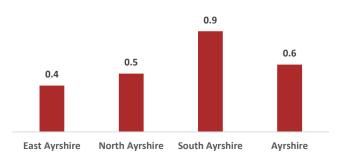
## **Non-Domestic Fire Safety**



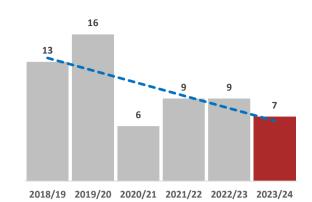
#### Incidents Per 10,000 Population - North Ayrshire



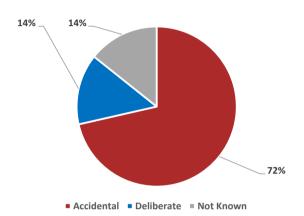
**Incidents Per 10,000 Population - Ayrshire** 



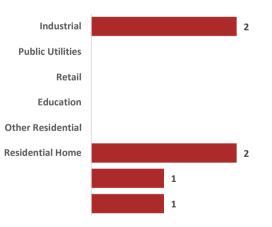
#### **Non-Domestic Fires Year to Date**




**Non-Domestic Fires by Nature of Origin** 



**Non-Domestic Fires by Premises Type** 



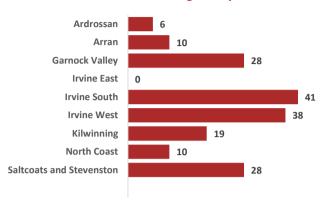
#### **Extent of Fire Damage**



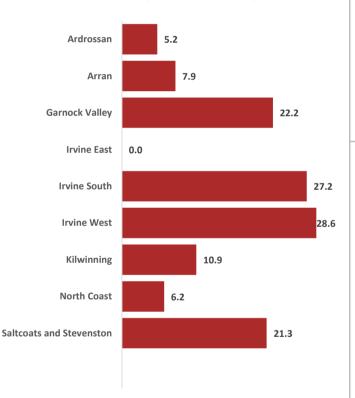
## **Unwanted Fire Alarm Signals**

# Performance SummaryYear on3 Year5 YearYearAverageAverageAverage12%15%4%

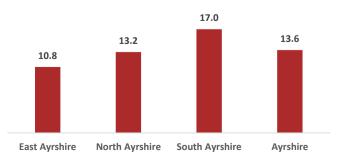
#### **Unwanted Fire Alarms Signals by Ward Area**



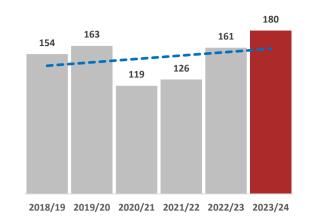
#### **Incidents Per 10,000 Population - North Ayrshire**



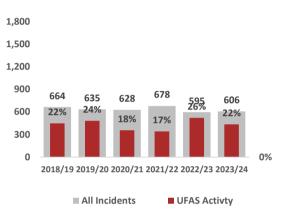
Incidents Per 10,000 Population - Ayrshire



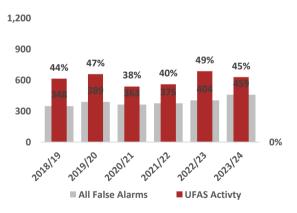
#### **Unwanted Fire Alarm Signals Year to Date**



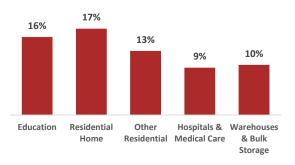
**UFAS Percentage Against all Incidents** 



#### **UFAS Percentage Against all False Alarms**



**Unwanted Fire Alarm Signals - Top 5 Premises** 



Scottish Fire and Rescue Service | North Ayrshire Performance Report

## **Home Fire Safety Visits**



## **Retained Duty System**

Appliance Availability	Mon - Fri (08:00 - 18:00)	Mon - Thu (18:00 - 08:00)	Weekend (Fri 18:00 - Mon 08:00)	Total
Ardrossan	8.96%	53.81%	39.61%	46.17%
Dreghorn	32.73%	77.71%	66.66%	50.89%
Dalry	10.69%	73.73%	42.31%	37.91%
Beith	56.00%	79.29%	74.53%	72.86%
Kilbirnie	15.27%	14.66%	29.44%	35.40%
Largs	78.35%	65.76%	63.28%	77.53%
Skelmorlie	41.27%	72.94%	44.17%	34.82%
Millport -1	97.54%	99.42%	90.57%	98.39%
Millport - 2	26.46%	46.60%	9.80%	53.24%
Brodick	100.00%	100.00%	94.73%	94.33%
Lamlash	100.00%	100.00%	97.49%	95.10%
North Ayrshire	51.57%	73.67%	59.33%	63.33%
Ayrshire	70.18%	96.28%	90.41%	86.36%

Total Mobilisations	Total Time Deployed	No. of Personnel	Contracts
30	21:10:27	7	500%
142	89:02:25	13	975%
52	31:26:01	5	400%
113	74:19:57	13	1100%
44	22:43:09	7	575%
95	61:54:48	10	775%
50	27:58:23	7	525%
11	7:43:17	12	1125%
14	6:16:31	6	600%
22	11:42:01	9	825%

## **Glossary of Terms**

#### Term - What it means

#### ADF

Accidental Dwelling Fire

#### CSET

Community Safety Engagement Toolkit is a internal IT system used to record home fire safety visits and community safety activities

#### FSET

Fire Safety Experiential Training is a bespoke training programme developed by the Scottish Fire and Rescue Service in Ayrshire and delivered to community planning partners to raise awareness of fire safety within the domestic environment

#### HFSV

Home Fire Safety Visit

#### PDIR

Post Domestic Incident Response, a term used by Prevention and Protection Directorate to indicate actions taken following attendance at a fire or other incident in the home. PDIRs include amongst things the offer of a free follow-up home fire safety visit

#### **Primary Fires**

These include all fires in buildings, vehicles and outdoor structures or any fire involving casualties, rescues or fires attended by five or more appliances

#### RDS

Retained Duty System. Professional on call firefighters who may have other primary employment responsibilities outside the Fire and Rescue Service but respond to emergency calls within their local area as and when required

#### RTC

**Road Traffic Collision** 

#### **Secondary Fires**

These are the majority of outdoor fires including grassland and refuse fires unless they involve casualties or rescues, property loss or fire or more appliances attend. They include fires in single derelict buildings

#### **Special Service**

Calls to incidents which are not fires or false alarms such as RTCs, rescues, flooding, incidents involving hazardous materials or the provision of assistance to other agencies

#### UFAS

Unwanted Fire Alarm Signals. When an automatic fire detection and alarm system is activated as a result of anything other than an actual fire the activation is classed as a false alarm. If an attendance is made to such an event by the Scottish Fire and Rescue Service, then the event is recorded as an UFAS incident