# North Ayrshire Performance Summary Report Reporting Period: 1 Apr - 31 July 2018\*



# **Total Crime**



2.3%



4,159 crimes

Incidents Recorded

3.7%



16,163

Overall Violent Crime

5.7%



557

Common Assault

8.5%



510

**Sexual Crime** 

64.8%



122

**Overall Dishonesty** 

4.1%



951

Road Traffic Casualties

8.1%



57

Domestic Abuse

5.6%



357

Disorder Complaints

1.2%



2661

Missing People

25.2%



178

**Counter Terrorism** 



The threat level from INTERNATIONAL TERRORISM remains at SEVERE meaning an attack is highly likely.

Housebreaking

7.7%



126

<sup>\*</sup>All data provided is for the period 1 April - 31 July 2017 unless otherwise stated. All statistics are provisional and should be treated as management information. All data have been extracted from Police Scotland internal systems and are correct as at 31/7/18

# North Ayrshire Performance Summary Report Reporting Period: 1 Apr 18 to 31 July 18 SCOTLAND



SECTION	PAGE NUMBER
Introduction	2
Executive Summary	3
Demand Analysis	4
Domestic Abuse	4
Hate Crime	5
Violence, Disorder & Antisocial Behaviour	6
Serious Organised Crime	7
Terrorism and Domestic Extremism	7
Protecting People at Risk of Harm	7
Road Safety & Road Crime	8
Public Confidence - Complaints & Allegations	8
Housebreaking	9

#### Introduction

I am pleased to present this report to the Police Fire and Rescue Committee for its information and consideration. The performance picture is positive.

I would welcome the Committee's views on any information that it would wish to be included in future reports, to support and enhance its scrutiny role.

Please note that all data included in this report are management information and not official statistics.

All data are sourced from Police Scotland internal systems and are correct as of date of publication.

Unless stated otherwise numerical comparisons are to the same period in the previous year to date.

## **NORTH AYRSHIRE POLICING PRIORITIES 2018-2021**

- 1 Drug dealing and misuse
- 2 Violence, disorder and antisocial behaviour
- 3 Dishonesty
- 4 Road Safety
- 5 Protecting People At Risk Of Harm

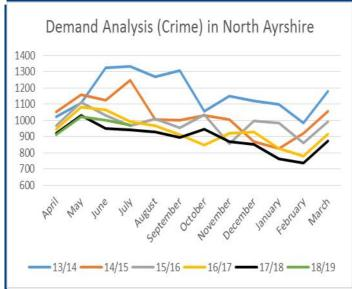
PRIORITY AREA	EXECUTIVE SUMMARY
Drug supply and misuse	
	Following on from the successful results achieved last year in tackling this priority area of concern it is pleasing to see high numbers of drug dealers still being detected. The effort by all officers and partners in addressing the harm caused by drugs within communities will continue.
Violence, Disorder & ASB	
	The number of overall violent crimes this year has shown a small increase in comparison to the record low of last year. This is also following sustained yearly reductions. The current year still remains below the 5 year average.
Dishonesty	To date North Ayrshire has seen a reduction in the number of dishonesty
	crimes which is at odds with other parts of the country. This is following an increase last year, where fraud and shoplifting were increasing nationally. We have been targeting shoplifting, particularly in our town centres and we are seeing a difference with about a quarter less crimes than last year so far.
Road Safety	
	The safety of our roads remains a key priority for this year and during this period it is again pleasing to see a small reduction in the number of casualties so far. High visibility patrolling will continue to target known hotspot areas and education around driver behaviour will be essential in ensuring our continued success.

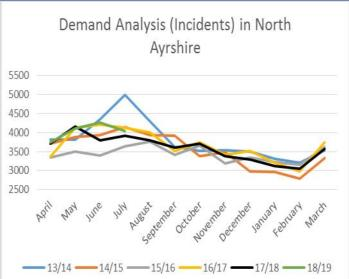
## POLICE SCOTLAND'S POLICING PRIORITIES 2018-19

- 1 Violence, disorder and antisocial behaviour
- 2 Serious Organised Crime
- 3 Counter Terrorism and Domestic Extremism
- 4 Protecting People at Risk of Harm
- 5 Road Safety and Road Crime
- 6 Acquisitive Crime

### **DEMAND ANALYSIS**

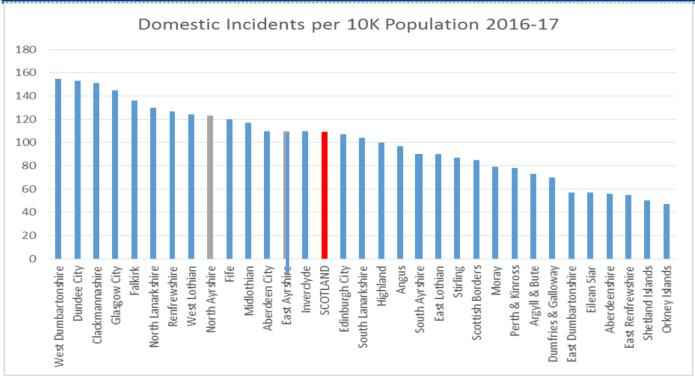
CRIME	PYTD <sub>*</sub>	CYTD <sub>*</sub>	INCIDENTS	PYTD	CYTD
Total Crimes & Offences	3,843	3,907	Total number of incidents	15,589	16,163





The graphs above show the numbers of crimes and incidents recorded in North Ayrshire from 2013/14 to the current year. Overall crime continues to decrease which is extremely positive given the sustained yearly reductions already seen, however the demand on our services has risen so far this year with the number of incidents rising by around 3.9% . That may well be attributed partly to the extremely good weather which has occurred over the summer months and this trend will be closely monitored.

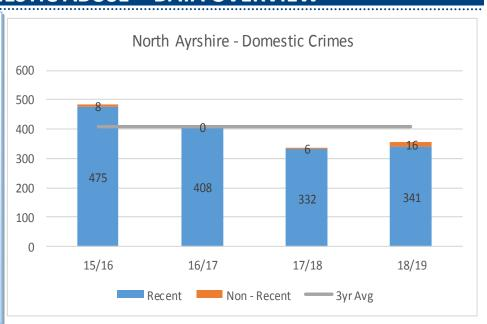
## **DOMESTIC ABUSE - DATA OVERVIEW**



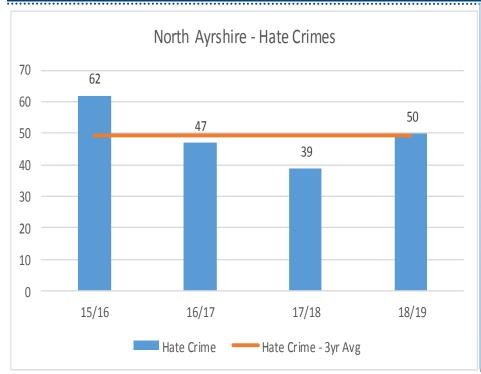
### **DOMESTIC ABUSE - DATA OVERVIEW**

#### **CONTEXT:**

Domestic Abuse continues to be a real focus for police and partners in the combat against this type of behaviour. Following previous years reductions we have seen a small increase in domestic related crimes . Confidence in reporting non-recent matters continues which is very encouraging.

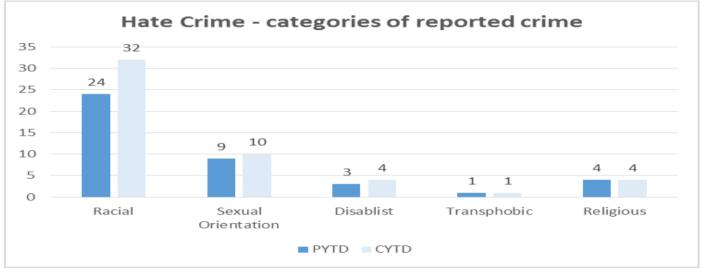


#### **HATE CRIME - DATA OVERVIEW**



#### **CONTEXT:**

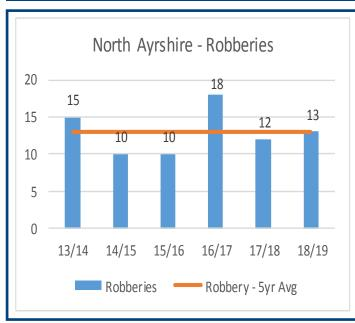
To date this year there have been more crimes which have been motivated by prejudice or hate. We are committed to target those responsible for such crimes and ensure that victims are fully supported. To that end each victim receives letter а informing them of the support available to them and the name and contact details the officer who investigating their incident.

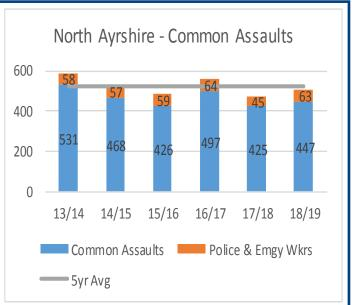


## **VIOLENCE, DISORDER & ANTISOCIAL BEHAVIOUR - DATA OVERVIEW**

1 APRIL 2018 TO 31 July 2018 - OBJECTIVE: Reduce the number of victims of violent crime

NB figures to 31 July 2018	Robbery				Serious Assault			
WARD	PYTD	CYTD	Det	% Det	PYTD	CYTD	Det	% Det
Irvine	4	3	0	0%	11	9	4	44%
Kilwinning	3	2	0	0%	0	4	3	75%
Three Towns	4	6	5	83%	9	14	7	50%
Arran	0	0	0	0%	0	1	1	100%
Garnock Valley	0	2	0	0%	3	1	1	100%
North Coast Cumbraes	1	0	0	0%	3	5	6	120%
TOTAL	12	13	5	0%	26	34	22	65%





#### **CONTEXT:**

Levels of violence has risen from last years record low and is an area where much attention is being given. Additional patrols are common place in hotspot areas to try and reduce opportunities for such behaviour and we continue to work with partners to try and influence indoor violence which accounts for a high proportion. Whilst the number of crimes remains under the 5 year average we are ambitious in our approach to reduce violent crime. The spell of good weather witnessed during the summer months has been a causal factor in alcohol fuelled violence and disorder.

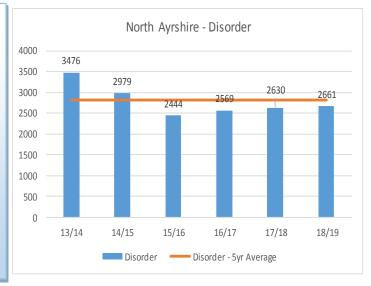
#### **OBJECTIVE: Tackle rowdy and drunken behaviour in public places**

Disorder 1.2%

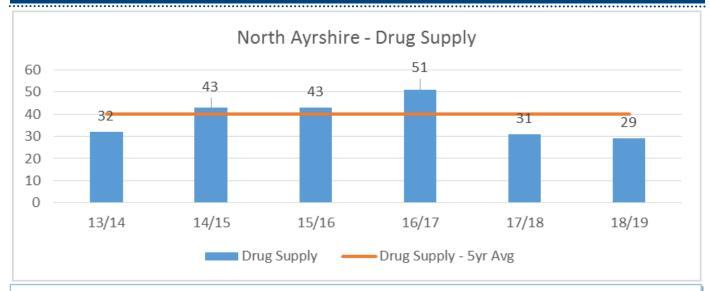


#### **CONTEXT:**

Whilst reported incidents of disorder has seen a small increase it remains well below where this type of behaviour was previously however its an area that our Locality policing Teams try to influence by problem solving alongside partners.



## **SERIOUS ORGANISED CRIME - DATA OVERVIEW**



#### **CONTEXT:**

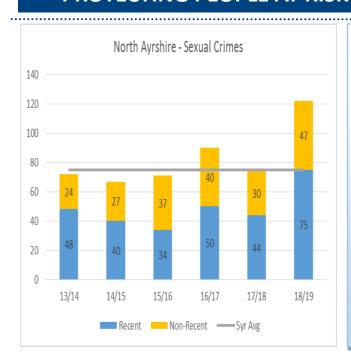
Serious Organised Crime continues to be tackled in a Pan Ayrshire way as such crime group operate across local authority areas. Last year a number of successful targeted operations resulted in lengthy prison sentences for a large number of individuals which has reduced the activities of these groups in North Ayrshire.

Whilst there have been 2 fewer drug dealers detected this year our commitment remains in the fight against drugs and this has saw a sizable increase in possession offences.

#### **TERRORISM & DOMESTIC EXTREMISM**

**CONTEXT:** The UK threat level remains at SEVERE, which means an attack is highly likely and the current threat level for Northern Ireland related terrorism in Britain is SUBSTANTIAL, meaning an attack is a strong possibility.

#### PROTECTING PEOPLE AT RISK FROM HARM - DATA OVERVIEW



#### **CONTEXT:**

Crimes of a sexual nature continue to rise this year which was anticipated as an expectation of growing confidence in reporting alongside high profile cases bringing victims to the fore.

Non recent crimes which have been reported this year date back to the 60s and 70s.

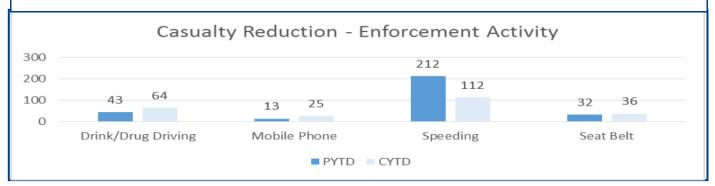
The support and welfare of victims is paramount and partner organisations play a key part in providing this assistance.

#### **ROAD SAFETY & ROAD CRIME - DATA OVERVIEW**

#### PRIORITY: REDUCE THE NUMBER OF PERSONS KILLED OR INJURED ON OUR ROADS

Road Traffic Casualties		01/04/17 31/07/17	01/04/18 - 31/07/18
	Number of persons killed on our roads	1	2
	Number of persons seriously injured	13	15
	Number of persons slightly injured	46	39
8.1%	Number of children seriously injured	2	1

Road Traffic Data - PYTD 1st April 2017-31st July 2017 CYTD 1st April - 22nd July 2018



## **PUBLIC CONFIDENCE: COMPLAINTS & USER SATISFACTION**

## **COMPLAINTS ABOUT THE POLICE**

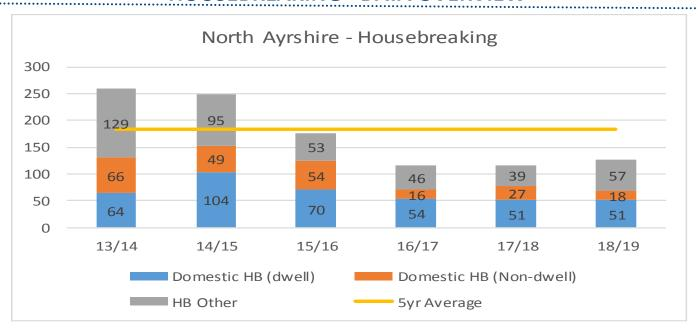
Data from 1 April 2018 - 31st July 2018

Number of Complaints about the Police					
		44			
Quality of Service	Allegations	Total Number	of Allegations		
13			52		

The following provides a list of incidents that have been referred to the Police Investigations and Review Commissioner (PIRC). When the PIRC investigation is complete, it can be expected that recommendations will be placed in the public domain and these will be reported to the Committee.

PIRC Referrals	Incident
	Verbal Update will be provided

## **HOUSEBREAKING - DATA OVERVIEW**



WARD NB figures to 31July 2018	Crimes	Crimes	Detected	Dwelling	Non-dwelling	Other	
WARD	PYTD	CYTD	Detected	House	domestic		
Irvine	24	35	7	8	6	21	
Kilwinning	15	12	4	6	1	5	
Three Towns	33	46	8	23	6	17	
Arran	1	1	0	0	0	1	
Garnock Valley	21	18	3	8	3	7	
North Coast Cumbraes	20	14	3	6	2	6	
TOTAL	114	126	25	51	18	57	

# **LOCALITY POLICING IN NORTH AYRSHIRE**

#### **CONTEXT:**

Our Locality Policing approach continues and is in the process of being replicated in East and South Ayrshire. Our 6 dedicated Campus Cops are now well embedded and looking forward to the new school term where new challenges will face them with lots of new pupils to get to know who will arrive in the "big schools"

Management of the teams still comes under the watchful eyes of Inspector Colin Convery for the 3 Towns, Arran and North Coast & Cumbraes whilst Inspector Jim McMillan oversees all matters relating to Irvine, Kilwinning and Garnock Valley.